

ZXMSV1

SOT Cable



ZXM500.1



Speaker Wire





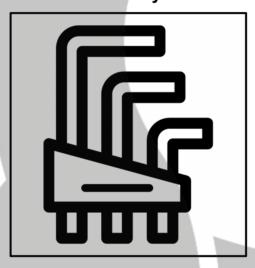
Installation Tools Required

Vehicle used for installation:*

Volvo XC40 2018 → High Performance Sound System

*Some differences may occur between different car and year models.

Allen keys





ZXMSV1 Installation 1

Tools required:


1. OEM amp under passenger seat



3. Connectors disconnected



2. Disconnect the two connectors



4. Bring out the ZXM500.1 amplifier




ZXMSV1 Installation 2

Tools required:



5. Connect SOT to ZXM500.1



7. Mount the ZXM500.1 amplifier



6. Connect the SOT cable



8. Install is now complete



On Behalf of the Phoenix Gold team, Thank you for choosing us!

Your installation is complete and we hope that your new upgraded system will bring you joy and happiness for many years to come when listening to your favorite music. As always, our goal is bringing you The Gold Standard in Sound.



www.phoenixgold-eu.com